

Exercises: Part 4

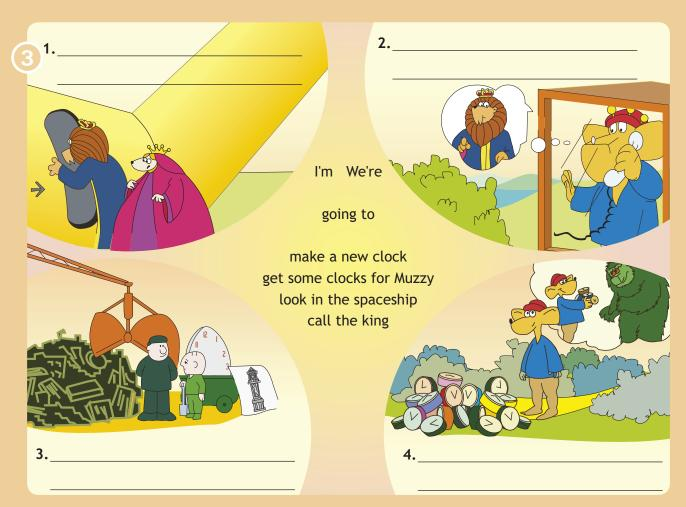
Instructions

- 1. Choose the correct option to describe the pictures.
- 2. Complete the crossword with words which describe the pictures.
- 3. Use the words given to write what the characters are going to do.
- **4.** Choose the correct option to complete the sentences.
- 5. Match the questions and the answers.
- **6.** Use the pictures to help you fill in the missing words in the directions.
- 7. Find the order which corresponds to each picture.
- 8. Replace the underlined words with the correct ones.




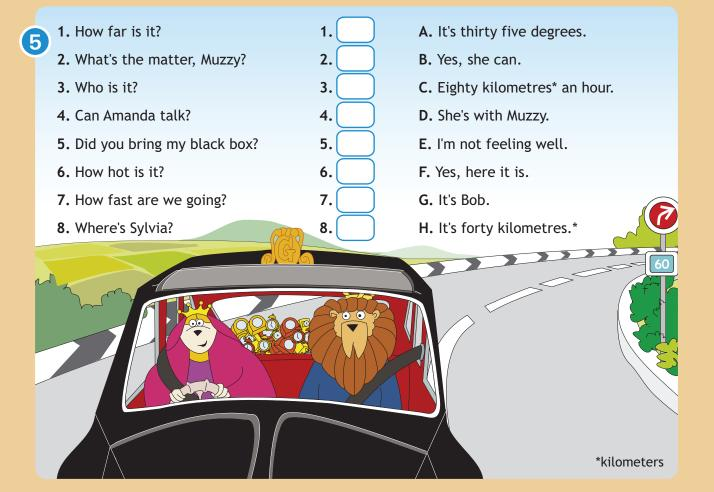




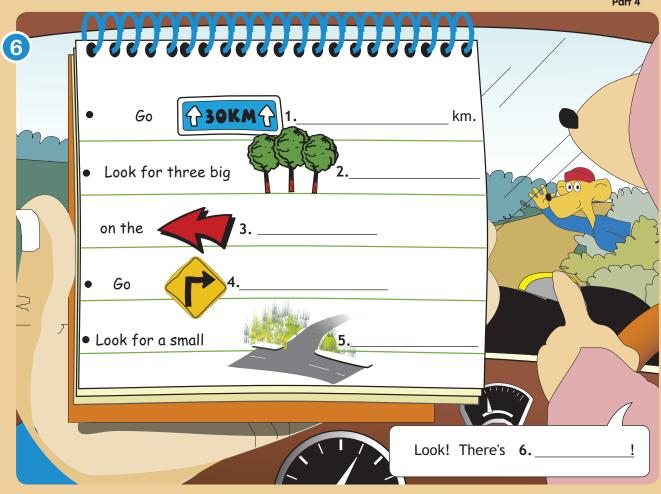






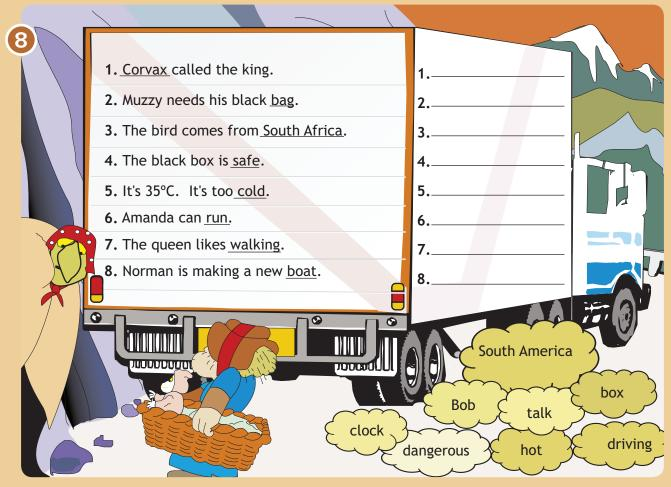








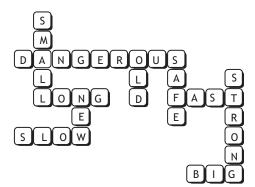




Answers

1. A **2.** B 3. A

4. B



4. B

1. H

2. E

3. G

1. thirty 2. trees

3. left

5. F

6. A **7.** C **8.** D

> 4. right 5. road

> > **6.** Bob

1. C **2.** E **4.** F **5.** B

3. A **6.** D

- 1. We're going to look in the spaceship.
 - 2. I'm going to call the king.
 - 3. We're going to make a new clock.
 - 4. I'm going to get some clocks for Muzzy.
- 1. Bob **2.** box

3. South America

7. driving

5. hot

6. talk

4. dangerous

8. clock

1. B

3. A

2. B

4. A